

MBR170-MBR1100

1 AMP SCHOTTKY RECTIFIERS

High-reliability discrete products and engineering services since 1977

FEATURES

- Available as "HR" (high reliability) screened per MIL-PRF-19500, JANTX level. Add "HR" suffix to base part number.
- Available as non-RoHS (Sn/Pb plating), standard, and as RoHS by adding "-PBF" suffix.

MAXIMUM RATINGS

Rating	Symbol	MBR170	MBR180	MBR190	MBR1100	Unit
Peak repetitive reverse voltage	V _{RRM}					
Working peak reverse voltage	V _{RWM}	70	80	90	100	V
DC blocking voltage	VR					
Average rectified forward current $(V_{R(equiv)} \le 0.2 V_{R(dc)}, R_{\Theta JA} = 50^{\circ}C/W, PC$ board mounting with $1 \frac{1}{2}'' \times 1 \frac{1}{2}''$ copper surface)	lo	1 @ T _A = 120°C		А		
Non-repetitive peak surge current (surge applied at rated load conditions, halfwave, single phase, 60Hz)	Ifsm			50		A
Operating and storage junction temperature range	TJ, Tstg		-65 t	o +150		°C
Voltage rate of change (Rated V _R)	dv/dt			10		V/ns
Maximum thermal resistance Junction to ambient (lead length = ½")	R _{eja}			72		°C/W

ELECTRICAL CHARACTERISTICS (T_A = 25°C unless otherwise specified)

Parameter	Symbol	MBR170	MBR180	MBR190	MBR1100	Unit
Maximum instantaneous forward voltage ⁽¹⁾ (I _F = 1A, T _L = 25°C) (I _F = 1A, T _L = 100°C)	VF		0. 0.			v
Maximum instantaneous reverse current (1)(Rated dc voltage, $T_L = 25^{\circ}C$)(Rated dc voltage, $T_L = 100^{\circ}C$)	I _R		0	.5		mA



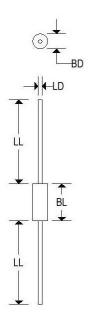
MBR170-MBR1100

1 AMP SCHOTTKY RECTIFIERS

High-reliability discrete products and engineering services since 1977

MECHANICAL CHARACTERISTICS

Case	DO-41
Marking	Alpha-numeric
Pin out	Cathode band



	DO-41				
	Inches		Millimeters		
	Min	Max	Min	Max	
BD	-	0.107	=	2.720	
BL	(5)	0.205	÷	5.207	
LD	0.028	0.034	0.711	0.864	
LL	1.000	150	25.400	1.52	



High-reliability discrete products and engineering services since 1977

20 INSTANTANEOUS FORWARD CURRENT (AMPS) 150°C 10 T (100°C 25% 2 0.5 0.2 0.1 0.05 .<u>+</u> 0.02 0.1 0.2 0.4 0.5 0.6 0.7 0.8 0.3 0.9 1.1 1.2 1.3 1 VE, INSTANTANEOUS VOLTAGE (VOLTS)

Figure 1. Typical Forward Voltage

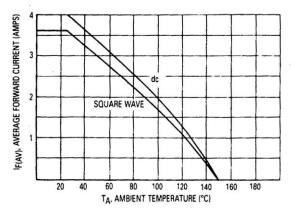
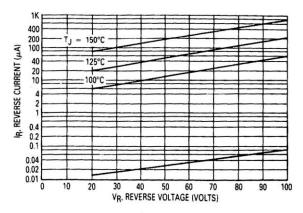


Figure 3. Current Derating (Mounting method 3 per note 1.)

MBR170-MBR1100

1 AMP SCHOTTKY RECTIFIERS





*The curves shown are typical for the highest voltage device in the voltage grouping. Typical reverse current for lower voltage selections can be estimated from these same curves if V_R is sufficiently below rated V_R.

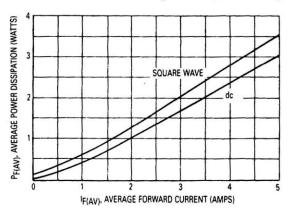


Figure 4. Power Dissipation

